JX 3-210 K10 NT40 (Ex





Electric - Qmax 95 m³/h - 1583 l/min (418 USgpm) - Hmax 16 m (52 ft) Code not yet assigned



Indicative picture of the product

Product Data

Suction port

Threaded - 3" ISO 228 (BSP)

Delivery port

Threaded - 3" ISO 228 (BSP)

95 m³/h - 1583 l/min (418 USgpm)

Hmax

16 m (52 ft)

Solids handling

40 mm (1,5")

Motor power

4 kW - 5,5 HP

Motor type

IEC standard

Cast iron frame

Motor brand

CEMP

Weight

Benefits

4) Wear plate

impeller

front to the impeller

5) Easy maintenance

1) Rapid self-priming

3) Semi-open impeller

2) High resistance

144 kg (317 lb)

Close-coupled self-priming centrifugal pump with electric motor

Characteristics

The J series self-priming centrifugal pumps are used in applications where a rapid priming capacity is required from demanding suction heights combined with the ability to transfer and manage polluted fluids, dirty and abrasives with suspended large diameter solids. The system is based on an inspectable pump casing which also acts as a water tank allowing a first quick priming without auxiliary systems, simplifying management of the system and reducing the time for maintenance. Within the physically permitted suction height limits, J pumps are a more comfortable and reliable solution than submersible pumps and vertical submersed impeller pumps. JX pumps include a thermocouple for back-sealing quench fluid temperature measurement. The pumping units in accordance with Directive 2014/34 / EU, have the following identification marking:





(€ (Ex) II 2/2 G Ex IIB T5...T3 Gb X

Applications

Industry:

clean, dirty, sandy, muddy, neutral, alkaline, acidic liquids; low viscous petroleum products, solvents even if dirty; milk of lime, caustic soda; washing, cooling, recirculation, smoke scrubbing.

Treatment:

pumping polluted corrosive wastewater containing sand, mud or solids in suspension; dosing neutralizing liquids; pumping out settled sludge.

loading and unloading; bilge pumping; washing, firefighting, stripping, sanitary duty and circulation.

Agriculture:

Without foot valve up to a height of 7.5 m (24.5 ft)

To abrasive liquids which are turbid and sandy

Easily replaceable stainless steel wear plate,

Removable front cover for direct access to the

High thickness casting impact resistant

surface irrigation; liquid manure oxygenation; transfer and spraying liquid manure or fertilizers; distribution of liquid animal feed; transfer of wine must; washing.

Varisco S.r.I. has certified its Quality, Environment and Safety Management System in accordance with the requirements of the international standard ISO 9001-14001-45001, recognized by the Lloyd Register.

JX 3-210 K10 NT40 (Ex)



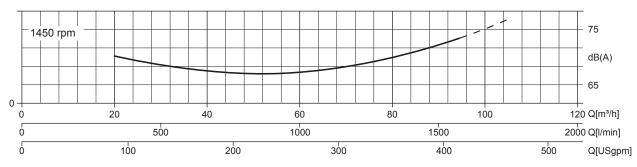
PERFORMANCE CURVES

Test according to UNI EN ISO 9906 standard - level 2B Test liquid: clean water, density 1.000 kg/m³ Spherical solids handling: D.40 mm (1,5")

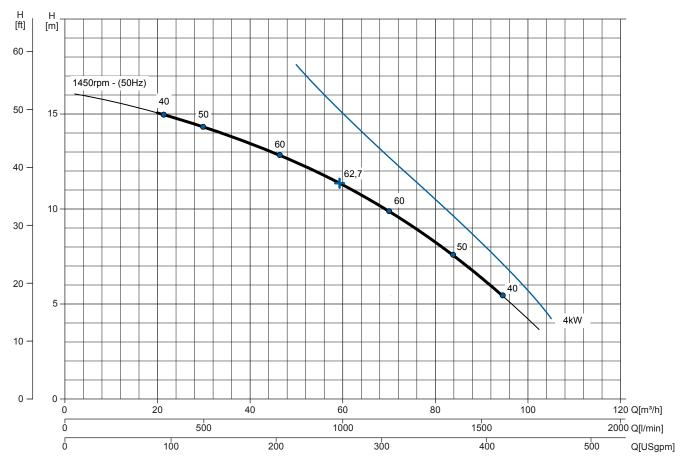
Priming time (1,450 rpm): **26s from 1,5 m (5 ft)** Installed power: **4 kW - 5,5 HP (1450 rpm)**

Noise Curve

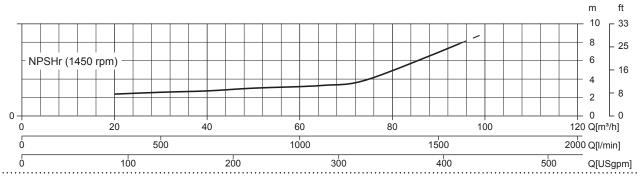
dB(A)=max noise level at 1 m



Multiple Speed Curve



NPSHr Curve



JX 3-210 K10 NT40 🖎



TECHNICAL DATA

_		
п	 100	-
~	 111	T)

Pump model J3-210 Qmax [1,450 rpm] 95 m³/h - 1583 l/min (418 USgpm) Hmax [1,450 rpm] 16 m (52 ft) Suction port Threaded - 3" ISO 228 (BSP) Delivery port Threaded - 3" ISO 228 (BSP)
Hmax [1,450 rpm] 16 m (52 ft) Suction port Threaded - 3" ISO 228 (BSP) Delivery port Threaded - 3" ISO 228 (BSP)
Suction port Threaded - 3" ISO 228 (BSP) Delivery port Threaded - 3" ISO 228 (BSP)
Delivery port Threaded - 3" ISO 228 (BSP)
Impeller type Semi-open, 3 vanes
Solids handling 40 mm (1,5")
Casing ASTM A351 CF3M stainless steel
Impeller ASTM A351 CF3M stainless steel
Wear plate AISI 316L stainless steel
Non-return valve Check-valve, FKM
Shaft SAF 2205 stainless steel
Mechanical seal Silicon carbide / Silicon carbide
Elastomers FKM
Lubrification Liquid
Thermocouple "J" type - Temperature range from 0° up to 300°C
Oiler Glass - Capacity 140 cc

Motor

Mains supply (Three-phase)	220 VD/380 VY ± 5%	230 VD/400 VY ± 5%	240 VD/415 VY ± 5%	
Frequency (Nominal speed)		50 Hz ± 2% / 1,450 rpm		
Absorbed current	8,28 A (Y)	7,66 A (Y)	7,73 A (Y)	
Starting Current Is/In	7.6	8.3	8.8	
Efficiency (100%)	88,4% (IE3)	88,7% (IE3)	88,8% (IE3)	
Model		CEMP		
Standards		IEC 60034-1		
Construction	Cast iron, TEFC			
Mounting arrangement		IM 2001 B35		
No. poles	4			
Rated power	er 4 kW - 5,5 HP			
Degree of protection		Ex-db IIB T4 Gb / IP55		
Markings	CE			
Insulation class/Temperature	F/80°K			
Duty type	Continuous - S1			
Temperature sensors		PTC, available as option		

Arrangement

Model	Close-coupled N
Dimensions	341 x 830 x 490 mm (13 x 32 x 19")
Coating	Polyurethane enamel, average thickness of 100 μm
Color	RAL 5010 blue (standard)
Features	Close-coupled with rigid coupling "N"
Height connection	0,3 m (12")

Optionals

Flanged ports DN80 PN16 EN1092-1 Type B	cod. 10042791	
Flanged ports 3" ANSI B16.1 Class 125 R.F.	cod. 10042827	

Weight

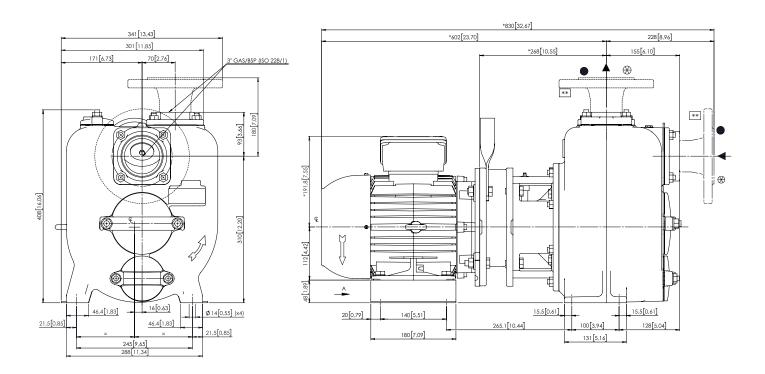
Net weight	144 kg (317 lb)

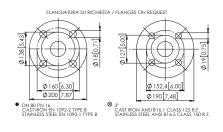
JX 3-210 K10 NT40 🖎

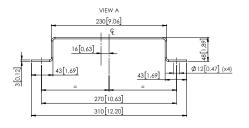


DIMENSIONS

mm [in]







PACKAGING DIMENSIONS

Dimensions

JX 3-210 K10 NT40 (L x W x H mm) Gross weight (pump + packing)

720 x 270 x 480 + BOX 154 kg (339 lb) Kg

